



## INVERTED BUCKET STEAM TRAPS IBB12

## DESCRIPTION

The IBB12 is a series of general purpose robust and versatile inverted bucket steam traps manufactured in SG iron.

These steam traps operate intermittently and are suitable for use with saturated or superheated steam.

Typical applications include drip points, steam tracing lines, dryers, chemical and laundry equipment.



Intermittent discharge.

Discharges condensate at steam temperature.

Unaffected by water hammer and vibrations.

Easy to maintain.

USE: Saturated and superheated steam.

**AVAILABLE** 

MODELS: IBB12-4, 8 and 12 – SG iron.

SIZES: 3/4" to 1" – DN 20 to DN 25.

CONNECTIONS: Female threaded ISO 7 Rp or NPT.

Screw-on flanges EN 1092-2 PN 16/40. Screw-on flanges ASME B16.42 Class 150.

INSTALLATION: Horizontal installation.

See IMI - Installation and maintenance

instructions.

MAX.  $\Delta P$ : IBB12-4 - 4 bar

IBB12-8 - 8 bar IBB12-12 - 12 bar

CE MARKING – GROUP 2 (PED – European Directive)						
PN 16 Category						
3/4" to 1" – DN 20 to 25	SEP					

AFGI SPNB - 10237

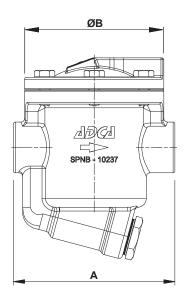
BODY LIMITING CONDITIONS					
THREADED / SCREW-ON FLANGED	RELATED TEMPERATURE				
ALLOWABLE PRESSURE					
16 bar	100 °C				
15,5 bar	150 °C				
14,7 bar	200 °C				
13,9 bar	250 °C				

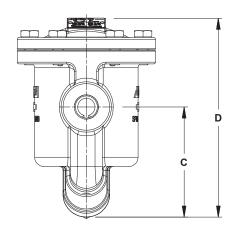
PMO – Max. operating pressure: 14 bar. TMO – Max. operating temperature: 198 °C.

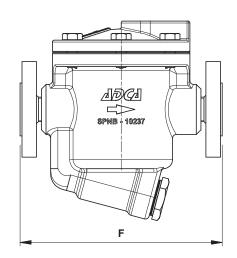
FLOW RATE CAPACITY (kg/h)												
MODEL	0175	DIFFERENTIAL PRESSURE (bar)										
MODEL	SIZE	1	2	3	4	5	6	7	8	10	11	12
IBB12-4	3/4" to 1" DN 20 to 25	1090	1340	1550	1670	_	_	_	_	_	_	_
IBB12-8	3/4" to 1" DN 20 to 25	725	910	1030	1100	1160	1210	1250	1290	_	-	_
IBB12-12	3/4" to 1" DN 20 to 25	570	720	810	860	920	950	985	1010	1060	1080	1100











DIMENSIONS (mm)									
THREADED						PN 1	16/40	CLASS 150	
SIZE	Α	В	С	D	WEIGHT (kg)	F*	WEIGHT (kg)	F*	WEIGHT (kg)
3/4" – DN 20	175	151	120	217	9,4	222	11,2	222	10,4
1" – DN 25	175	151	120	217	9,3	222	11,5	222	10,8

<sup>\*</sup> With screw-on flanges.

MATERIALS						
POS.	DESIGNATION	MATERIAL				
1	Body	GJS-400-15 / 0.7040				
2	Cover	GJS-400-15 / 0.7040				
3	* Gasket	Stainless steel / Graphite				
4	* Seat	AISI 410 / 1.4006				
5	* Valve	AISI 410 / 1,4006				
6	* Lever	AISI 304 / 1.4301				
7	* Bucket	AISI 304 / 1.4301				
8	* Strainer screen	AISI 304 / 1.4301				
9	Gasket	Stainless steel / Graphite				
10	Plug	A105 / 1.0432				
11	Bolts	Steel 8.8				

<sup>\*</sup> Available spare parts.

