



THERMODYNAMIC STEAM TRAPS DT46

DESCRIPTION

Thermodynamic DT46 disc steam traps are compact and lightweight-easy to install traps, excellent for high pressure systems, including steam tracing applications.

The insulation cover ensures a consistent operation and makes it particularly suitable for those applications where the weather conditions, such as rain and wind, may affect the normal operation.

These traps have only one moving part and offer a wide operating range, without adjustment.

Connections are female screwed or flanged.



Intermittent discharge.

Integral air vent.

Standard insulation cover.

Operates on superheated steam.

The seat and disc can be easily replaced in field without

removing the trap from the line.

Unaffected by water hammer and vibrations.

Built-in easy-to-clean strainer.

OPTIONS: Blowdown valve.

USE: Saturated and superheated steam.

AVAILABLE

MODELS: DT46.

SIZES: 1/2" to 1"; DN 15 to DN 25.

CONNECTIONS: Female screwed ISO7/1 Rp (BS21).

Flanged EN1092-1 PN40/PN100 or ANSI.

INSTALLATION: Horizontal installation recommended.

Can be installed in any position.

APPLICATION

LIMITS: Min. working pressure – 1,5 bar.

Max.working back pressure - 80%.





BODY LIMITING CONDITIONS

FLANGED PN40 * / ANSI 300 lb **	FLANGED ANSI 150 lb **	FLANGED PN63 *	FLANGED PN100 *	FLANGED ANSI 600 lb **	RELATED		
ALLOW. PRESS.	ALLOW. PRESS.	ALLOW. PRESS.	ALLOW. PRESS.	ALLOW. PRESS.	TEMPERATURE		
40 bar	19,3 bar	63 bar	100 bar	90,5 bar	50 °C		
37,1 bar	17,7 bar	58,5 bar	92,8 bar	80,2 bar	100 °C		
33,3 bar	14 bar	52,5 bar	83,3 bar	72 bar	200 °C		
27,6 bar	10,2 bar	43,5 bar	69 bar	59,7 bar	300 °C		
23,8 bar	6,5 bar	37,5 bar	59,5 bar	51,4 bar	400 °C		

PMO – Max. operating pressure $\,$ 46 bar ; TMO – Max. operating temperature $\,$ 400 $^{\circ}$ C.

Body limiting conditions PN100 or below, depending on the type of connection adopted. Rating PN100 for thread, SW and BW.

	FLOW RATE CAPACITY (kg/h)														
MODEL SIZE						DIFFERENTIAL PRESSURE (bar)									
MODEL SIZE	1,5	3	5	7	9	12	15	18	21	24	30	35	42	46	
DT46 (Hot)	1/2" to 1" DN 15 to 25	70	100	130	175	190	200	225	240	250	270	290	300	310	320
DT46 (Cold)	1/2" to 1" DN 15 to 25	170	230	300	335	390	435	485	520	575	600	645	695	740	800



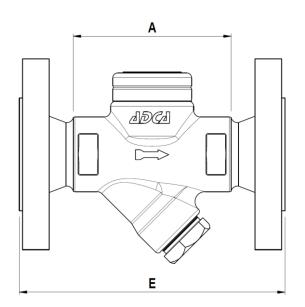
^{*} According to EN1092-1:2018; ** According to EN1759-1:2004

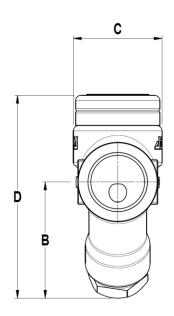




DIMENSIONS (mm)													
Screwed and SW *					PN16/40		PN63		ANSI 150 lb		ANSI 300 lb		
SIZE	Α	В	С	D	WGT. (kg)	E	WGT. (kg)	E	WGT. (kg)	E	WGT. (kg)	E	WGT. (kg)
1/2" – DN 15	95	60	50	109	1,3	150	2,8	150	3,7	150	3,9	150	4,9
3/4"- DN 20	95	60	50	109	1,2	150	3,3	150	5,2	150	4,8	150	7
1" – DN 25	95	66	50	115	1,5	160	4,1	160	6,7	160	6,5	160	8,5

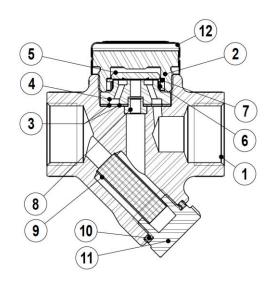
^{*}BW (butt weld) on request.





MATERIALS										
POS.	DESIGNATION	MATERIAL								
1	Body	P250H / 1.0460								
2	Cover	AISI 304 / 1.4301 AISI 303 / 1.4305								
3	*Gasket	Stainless St. / Graphite								
4	*Seat	Hardened st. steel								
5	*Valve disc	Hardened st. steel								
6	*Bimetal ring	Bimetal								
7	*Washer support	AISI 304 / 1.4301								
8	*Tube	AISI 304 / 1.4301								
9	*Strainer screen	AISI 304 / 1.4301								
10	*Gasket	Stainless St. / Graphite								
11	Plug	A105 / 1.0432								
12	Insulation cover	AISI 304 / 1.4301								

^{*} Available spare parts.





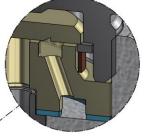




MAIN STANDARD FEATURES

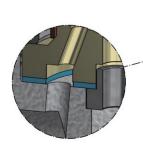
Insulation cover

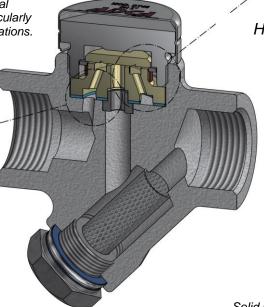
Reduces heat losses, mainly where weather conditions, such as rain and wind, may affect the normal operation Automatic air vent
Faster response during start-up,
avoiding air blockage



Blow-out resistance seat gaskets

Graphite based endowed with mechanical reinforcement and anti-stick properties, particularly efficient for high pressure/temperature applications.





Hardened valve and disc Duly lapped (mirror finished), guarantee longer service life

Strong design
Solid and compact forged steel design,
ensures increased life

Easy maintenance Seat and disc are replaceable

Strainer
Integral stainless steel strainer

Strainer gasket
Spiral wound stainless steel/graphite
strainer gasket