



HYGIENIC BALL VALVES M3H TRUE BORE (21/2" - 4" ASME BPE)

DESCRIPTION

M3H three piece body ball valves are isolating valves designed for use with clean steam, condensate and other gases and liquids used in high purity and aseptic processes.

The valve is not designed as a control valve and should only be used as an isolating valve, fully open or fully closed.

The product is mainly designed for the pharmaceutical, biotech, semiconductor, cosmetics, fine chemical, food and beverage industries.

MAIN FEATURES

True bore floating ball design. A351 CF3M body and ends with ferrite content of less than 2% and low sulphur between 0,005 and 0,017%. Can be serviced without removal from pipeline. Tube weld with loose body flanges (360° rotation after installation). Bidirectional. Antistatic device. Anti blow out proof stem. ISO 5211 mounting.

STANDARD SURFACE FINISH

Internal wetted parts: $\leq 0,51$ micron Ra – SF1. External: as casted. Ultrasonic cleaning.

OPTIONS:	Different sealing materials.
	Degreased for oxygen use.
	Cavity filler.

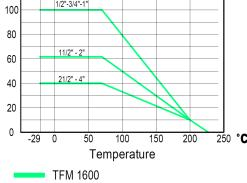
USE: Clean steam, gases and liquids compatible with the construction. **AVAILABLE**

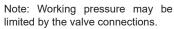
MODELS: M3H - Investment casting.

SIZES: 21/2" to 4".

- CONNECTIONS: According to ASME BPE. TC - Sanitary clamps. ETO - Extended tube orbital welding. TC / ETO – Combination.
- PACKAGING: Assembling and packaging in a clean room certified according to ISO 14644-1. The product is end capped and sealed with recyclable thermo-shrinkable plastic film, to avoid contamination.
- INSTALLATION: See IMI - Installation and maintenance instructions.







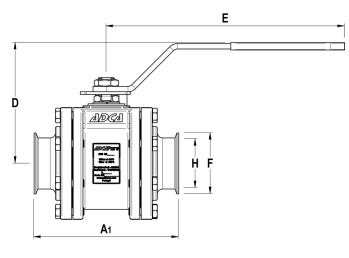
CE MARKING (PED – Europ	
PN40	Category
21/2" to 4"	1 (CE marked)

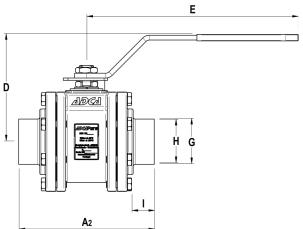
VALSTEAM JDCJ

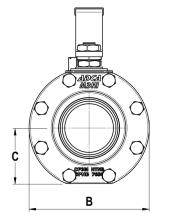


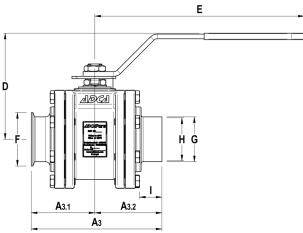


DIMENSIONS (mm) ASME BPE																
SIZE	A1	A2	A3	A3.1	A3.2	В	с	D	Е	F	G	н	I	BALL PORT	ISO 5211	WGT. (kg)
21/2"	190	203	196,3	95	101,5	160	72,5	169	400	77,5	63,5	60,2	37	60,2	F7	13,3
3"	216	228	222	108	111	180	83,5	180	400	91	76,2	72,9	38	72,9	F7	18,6
4"	254	267	260,5	127	133,5	220	101,5	198	400	119	101,6	97,4	44	97,4	F10	29,6

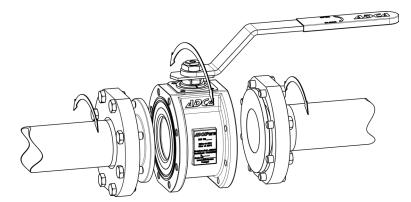








Tube weld easy and quick installation - standard



Loose body flanges make it possible to install the valve without aligning of the welded end connections. After installation the valve can rotate on 360° for the desired orientation.





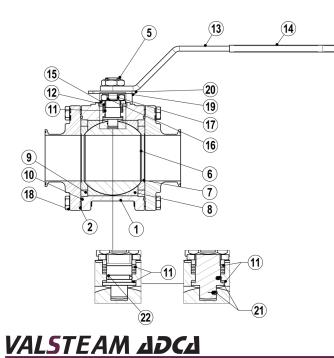
MATERIALS								
POS. Nº	DESIGNATION	MATERIAL						
1	Valve body	CF3M / 1.4409						
2	TC end connection	CF3M / 1.4409						
3	Tube weld end connection	AISI 316L / 1.4404						
4	** Flange	AISI 316L / 1.4404						
5	Stem	AISI 316L / 1.4404						
6	* Valve ball	AISI 316L / 1.4404						
7	* Standard seat	TFM 1600						
8	* Cavity filler seat	TFM 1600						
9	Body ring	AISI 316L / 1.4404						
10	* Body seal	PTFE						
11	* Stem seals	TFM 1600						
12	* Spacer	AISI 316 / 1.4401						
13	Handle	AISI 304 / 1.4301						
14	Handle end	Vinyl						
15	* Spring washers	AISI 304 / 1.4301						
16	Compression nut	AISI 304 / 1.4301						
17	* Lock washer	AISI 304 / 1.4301						
18	Fixing bolt	AISI 304 / 1.4301						
19	Stop pin	AISI 304 / 1.4301						
20	Handle stopper	AISI 304 / 1.4301						
21	Antistatic device	AISI 316 / 1.4401						
22	O-ring	Viton						

* Available spare parts;


 ** Loose flange. Allows a 360° rotation of the valve when using tube weld connections.

Remarks: FDA / USP Class VI seals certificate on request.

All valves have a serial number. In case of non-standard valves, this number must be supplied if spare parts are ordered.











ORDEF	RING	CODES	5 M3H								
Valve model	мн	Х	Х	X	F	X	X	СВ	Х	65	
M3H 3 pieces ball valve CF3M	мн										
Lever handle											
Flat lever handle stainless steel / plastic cover		Х									
Flat lever handle stainless steel / plastic cover w/ lockable system		3									
Bare stem		9									
Material											
CF3M / 1.4409			Х								
Seat design											
Standard seats				X							
Cavity fillers				F							
Seat material				_							
TFM 1600					F						
Surface finish (a)							-				
Standard surface finish						X	-				
Electropolished internal wetted parts (SF5)						E					
Special features								-			
None							X				
Oxygen cleaning							0				
End connections	s										
TC – Sanitary clamps ASME BPE								CB TB			
ETO – Extended tube orbital welding ASME BPE (360° rotation design)											
TC / ETO – Combination ASME BPE (360° rotation design)								СТВ			
Ball port	t										
True bore (standard)									X		
Full bore									NA		
Siz	ze										
21/2"										65	
3" 4"										80	
4"	aluer	1	_							100	
Special v				4							
Full description or additional codes have to be added in case of a n	ion sta		ombina	ation							E

(a) Consult IS PV20.00 (Technical information) for further details and other surface finish options.

NA - Not available.

VALSTEAM ADCA